Network Management

Lecture 13

MACHINE LEARNING TECHNIQUES



Introduction

- Subfield of Artificial Intelligence
- Concerned with the design and development of algorithms and techniques that allow computers to learn
- Inductive Reasoning
 - Extract rules and patterns out of massive data sets
- Deductive Reasoning
 - Uses arguments (premises) which are assumed to be true

All men are mortal (Major Premise)

- Atiq is a man (Minor Premise)
- Atiq is mortal (Conclusion)

Dr. Atiq Ahmed Université de Balouchistan

Applications of ML

- NLP
- Pattern recognition
- Search engines
- Medical diagnosis
- Bioinformatics
- Brain-Machine interfaces
- Detecting credit card fraud

- Speech and handwriting
- Recognition
- Object recognition in computer vision
- Game playing
- Robot locomotion
- Stock market analysis,
- Classifying DNA sequences

Fault management, self-configuration, and optimization

Machine learning algorithms

Supervised learning

- Algorithm generates a function that maps inputs to desired outputs
- Unsupervised learning
 - An agent that models a set of inputs; labeled examples are not available
- Semi-supervised learning
 - Combines both labeled and unlabeled examples to generate an appropriate function or classifier
- Reinforcement learning
 - Algorithm learns a policy of how to act given an observation of the world

Machine learning algorithms

Transduction

- Similar to supervised learning but does not explicitly construct a function
- Tries to predict new outputs based on training inputs, training outputs
- Test inputs which are available while training

Learning to learn

Algorithm learns its own inductive bias based on previous experience

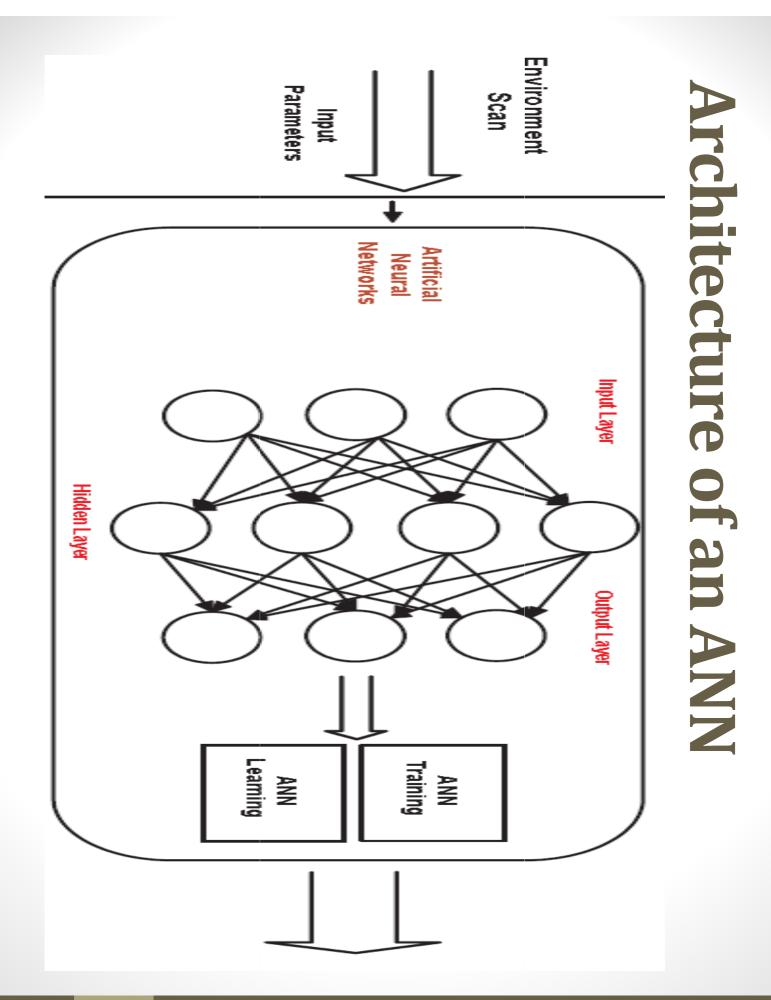
ARTIFICIAL NEURAL NETWORK TECHNIQUES

Introduction

- A system constituted of elements (neurons) interconnected according to a model that tries to reproduce the functioning of the neural network existing in the human brain
- Each neuron may be considered as an autonomous processing unit
 - Local memory
 - Unidirectional channels for the communication with other neurons
- Distributed control, storage of data & parallelism
- Do not require previous knowledge

Features of ANNs

- Recognize conditions similar to previous conditions for which the solution is known (i.e., pattern matching)
- Generalize well & learn an approximation of a given function, without requiring a deep understanding of the knowledge domain
- Provide a fast & efficient method for analyzing incoming alarms
- Can handle incomplete, ambiguous & imperfect data



Graph-theoretic Techniques

- Rely on a graph model of the system, called a Fault Propagation Model (FPM)
 - Describes which symptoms may be observed if a specific fault occurs
 - Represents all the faults and symptoms that occur in the system
 - Observed symptoms are mapped into the FPM nodes
 - FPM creation requires an accurate knowledge of current dependencies among system components

Graph-theoretic Techniques

- Network management consists mainly of monitoring, interpreting, and handling events
 - Directly observable events
 - Indirectly observable from their symptoms
- Symptoms are defined as the observable events however, a symptom cannot be directly handled; instead its root cause problem needs to be handled

Causality Graph Model

- Induces a partial order relationship between events
- Causality graph is a directed acyclic graph

E corresponds to events & $G_c(E,C)$ C describe cause-effect relationships between events

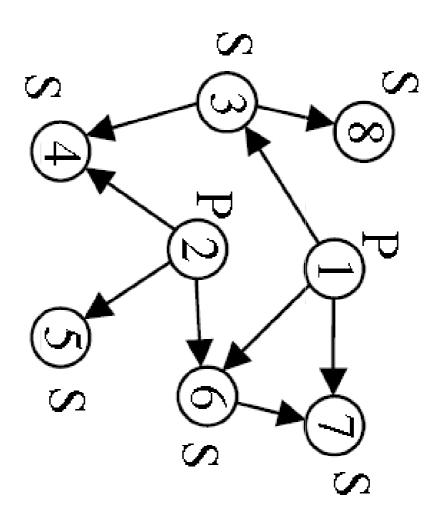
Represents the fact that event ei causes event ej

$$(e_i, e_j) \in C$$

$$e_i \rightarrow e_j$$

Causality Graph Model

- Nodes of a causality graph may be marked as problems or symptoms
- Some nodes are neither problems nor symptoms, while others may be marked as problems and symptoms at the same time
- Causality graph edges may be labeled with a probability of the causal implication





Dependency Graph Model

Directed graph

G = (O, D)

- O is a finite, non-empty set of objects
- D is a set of edges between the objects
- Each object may be associated with a probability of its failure independent of other objects

$(O_i, O_j) \in D$

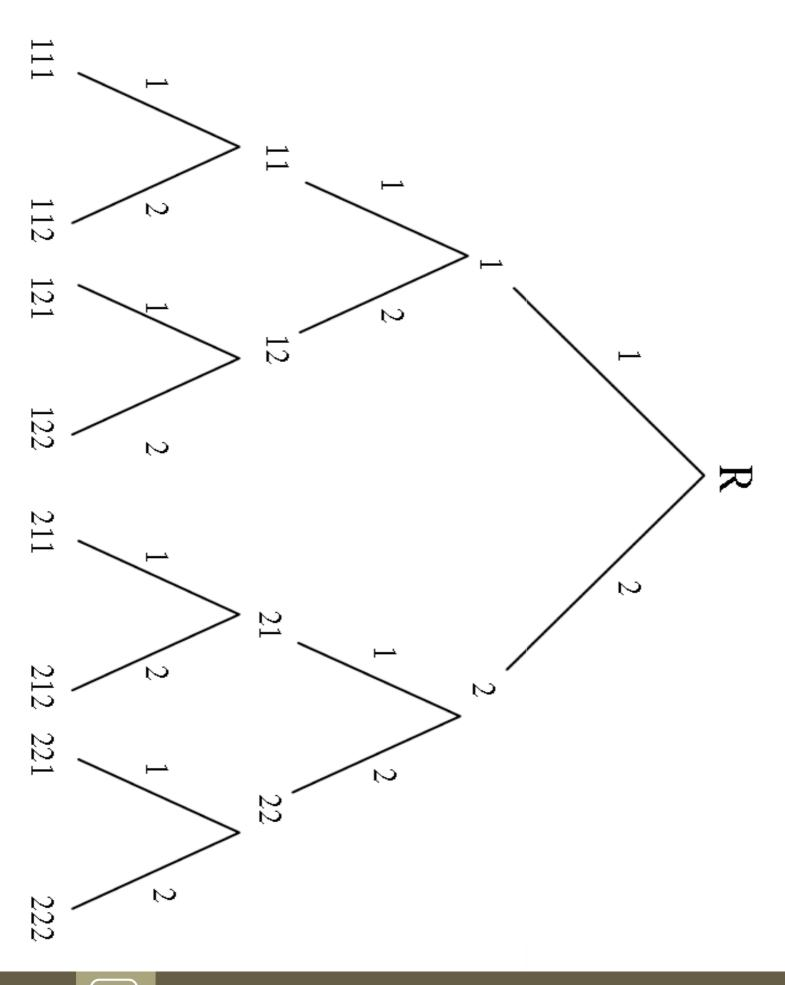
 Every directed edge is labeled with a conditional probability that the object at the end of an edge fails, provided that the object at the beginning of an edge fails

16

17

Decision Trees

- Graphical representation in which all possible outcomes and the paths may be reached
- Often used in classification tasks
- The top layer consists of input nodes (e.g., status observations in networks)
- Decision nodes determine the order of progression through the graph
- The leaves of the tree are all possible outcomes or classifications, while the root is the final outcome (for example, a fault prediction or detection)



18

$V = \{R, 1, 2, 11, 12, 21, 22, 111, 112, 121, 122, 211, 212, 221, 222\}$

SET OF VERTICES

$$(X_1, X_2), (X_2, X_3), ..., (X_k, X_{k+1})$$

from the root
 X_1 to $V = X_{k+1}$